

Free Questions for C1000-150 by ebraindumps

Shared by Watson on 06-12-2022

For More Free Questions and Preparation Resources

Check the Links on Last Page

Question 1

Question Type: MultipleChoice

Which type of log collector uses input and output plug-ins to collect data from multiple sources and to distribute or send data to multiple destinations?

Options:

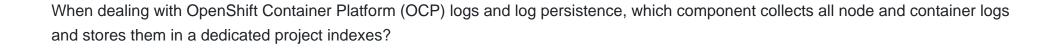
- A- Journald
- **B-** Rsyslog Sidecar
- C- Fluentd
- **D-** Audit Container

Answer:

С

Question 2

Question Type: MultipleChoice



Options:

- A- Graf ana
- **B-** Fluentd
- **C-** Elasticsearch
- **D-** Logstash

Answer:

С

Question 3

Question Type: MultipleChoice

Which statement is true for the Cloud Pak for Business Automation standard capabilities logging?

Options:

- A- Logging is enabled to collect and forward standard output when configured.
- B- Logging is enabled by default and logs are stored in a dedicated persistent data store.
- C- Logging is not stored in a dedicated persistent data store unless specified.
- D- Logging is viewable only by the OpenShift Container Platform (OCP) web console.

Answer:

D

Question 4

Question Type: MultipleChoice

To manually scale up the Process Mining deployment in the IBM Cloud Pak for Business Automation, which parameter section needs to be updated in the custom resource YAML file?

Options:

A- install

- **B-** license
- **C-** namespace
- D- replicas

Answer:

 \mathbf{C}

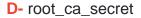
Question 5

Question Type: MultipleChoice

What should be supplied as part of the custom resource prior to deployment if it is desired to use a root CA signer certificate that is signed by a recognized certificate authority?

Options:

- A- root_ca_certificate
- B- root_ca_key
- C- root_ca_store



Answer:

Α

Question 6

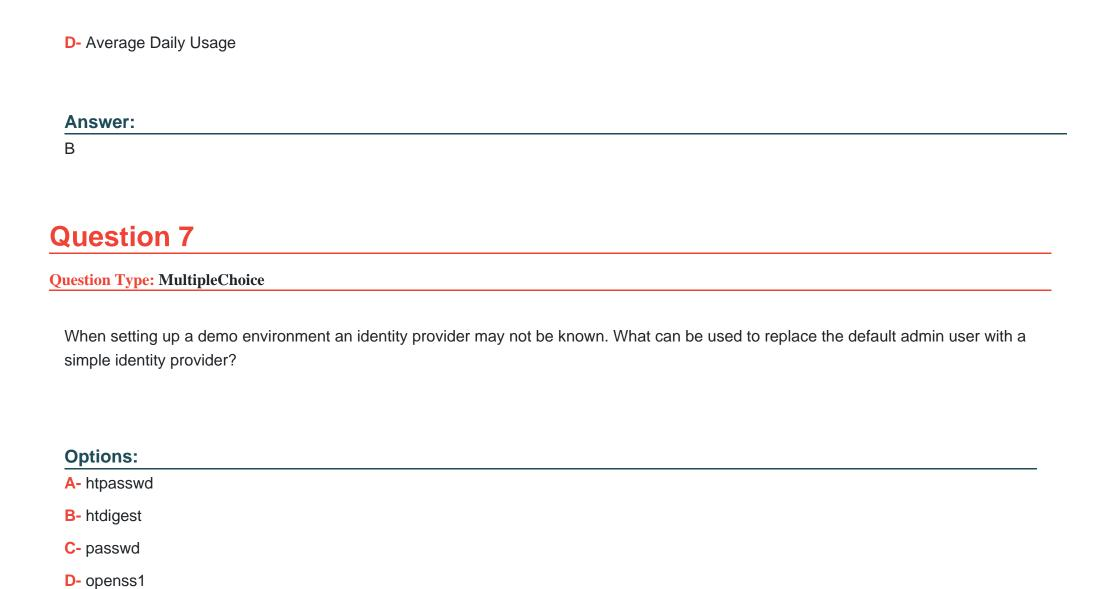
Question Type: MultipleChoice

When deploying License Service Reporter, the summary card additionally shows a View license usage link. The link leads to the License Service Reporter user interface that presents the license usage of your products within the reporting period for a multi-cluster environment.

What is that license usage?

Options:

- A- Peak Weekly Usage
- **B-** Highest License Usage
- C- Median Average Usage



A	n	21	A/4	ar	
	118	3 1	W	GI.	

Α

To Get Premium Files for C1000-150 Visit

https://www.p2pexams.com/products/c1000-150

For More Free Questions Visit

https://www.p2pexams.com/ibm/pdf/c1000-150

